
GOING ON AN AIRPLANE



© Autism Little Learners



I am going on an airplane!
On the day of my trip, I will go to the airport.




When we go into the airport, we will need to go to the ticket counter to check in.

© Autism Little Learners



We might talk to someone who works at the check in counter. That's usually where we leave our luggage too. I will get my suitcase back when we land.



People usually need to wait in lines a lot at airports.

© Autism Little Learners

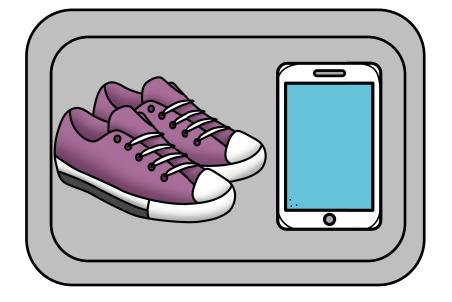


Airports are busy. It is important that I always stay with my family.



After we have our ticket, we go to the security counter and show the worker the tickets.

© Autism Little Learners



Next, we put our shoes and other belongings in bins to go through an x-ray machine. We will get our things back soon.



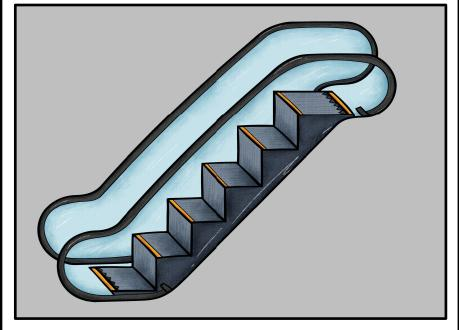
Then, we walk through a security machine. It is kind of like walking through a doorway.

© Autism Little Learners



After I walk through the security machine, a security officer might need to pat me down (touch) to make sure I don't have anything not allowed on the plane.






Now it is time to go to the place where we wait to get on the plane. It is called the gate.

© Autism Little Learners

Sometimes we walk down long hallways to get to the gate. There might be moving escalators or moving walkways too.





Some airports are very large and we might have to ride a in a tram to get to the gate. A tram is like a little train.

© Autism Little Learners

Once we get to our gate we can sit down and wait.




There will be an announcement when it is time to get on the plane. It is called "boarding".

© Autism Little Learners



We may have to wait in line until it is our turn to get on the airplane. I can be patient.

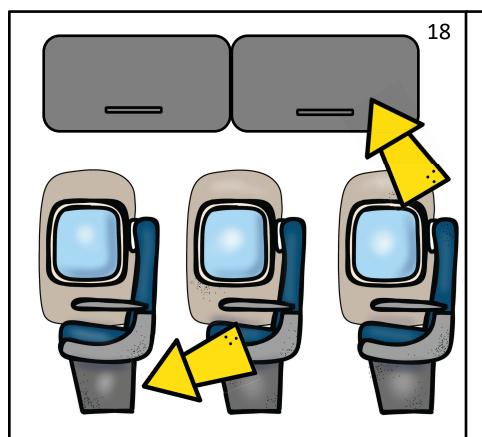




When it is my turn to get on the plane, I give my boarding pass to the person at the gate.

© Autism Little Learners

When I get on the plane, an adult will help me find the seat number that I am supposed to sit in.







If I have a backpack or small bag, I can put it under the seat in front of me, or in a bin by the ceiling.

© Autism Little Learners

Next, we will all sit down in our seats and buckle our seatbelts.



My family will help me find some things to do to keep busy. I can play electronics, read or color. I need to stay in my seat unless I have to use the bathroom.

© Autism Little Learners



The flight attendant will come down the aisle with a cart to give out drinks or snacks.




I can put my tray down to eat or put some things on while the airplane is in the air.

© Autism Little Learners




It is also okay to fall asleep and take a nap on the airplane.



If I am sitting by a window, it can be fun to look out the window.

© Autism Little Learners



It is important to talk quietly on an airplane. Some people might be trying to sleep or read and we all need to hear announcements by the flight attendant.



The pilot will announce when we are about to land. I might have to turn my electronics off and put the tray up until we land.

© Autism Little Learners



The airplane will land and stop.
When the flight attendant says it is okay, I can take my seatbelt off and get my bag or backpack.





We will wait until it is our turn to stand up and get off the airplane.

© Autism Little Learners



When I get off the plane, I will walk down the hall to the baggage claim. That is where I go to find my suitcase.



Once we find our bags, we can go to the bus or car to leave the airport.

© Autism Little Learners

BEFORE MY TRIP TO THE AIRPORT

We will bring a small suitcase or backpack. We will pack some clothes and toys in the backpack.



I want to bring:



AUTISM little LEARNERS

Resources and ideas for families and educators

This product is free, and I give you permission to distribute, copy and use for educational purposes. You may not post it as your own. Pease give credit and provide a link to Autism Little Learners on Facebook... You can also refer people to my website: www.autismlittlelearners.com

























Thank you for purchasing this activity from my store! I hope you find these materials as useful as I have in my classroom. Be sure to come back for newly added products!



Connect



Speech/Language Pathologist